

KidKare by Minute Menu







We are thrilled to share with you the key features that sparked excitement during our recent meeting together. In this deck, you'll find topics that delve deeper into each aspect, providing you with detailed information.

01	eForms
02	Meals & Attendance
03	Menu & Food List
04	Observer Mode
05	Receipts & Milk Audit
06	Reporting





KidKare eForms

eForms resolves free & reduced-price form errors. You can send eForms to parents and completely take the paper out of the equation.





Benefits:

- Guides parents through form completion.
- Parents feel it is more confidential.
- Visibility from invitation to certification.
- Device IP address stored at point of signature.
- Export enrollment & Free & Reduced-Price forms in PDF.

*

SNAP/TANF case number validation.

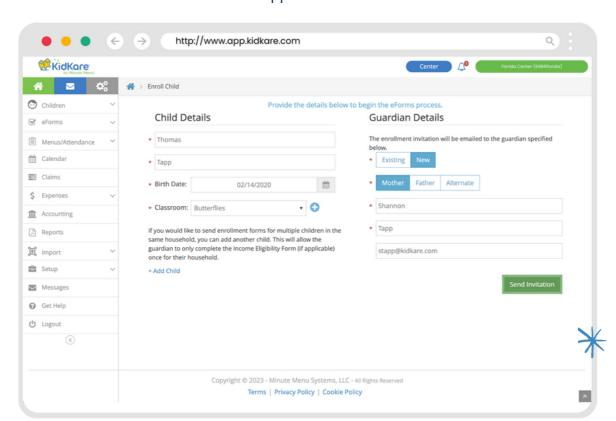
A large affiliated center chain experienced a significant reduction in staff effort, up to 95% valued at more than one million dollars, thanks to the implementation of KidKare eForms.

How eForms Works



Providers and Centers Enroll a Child

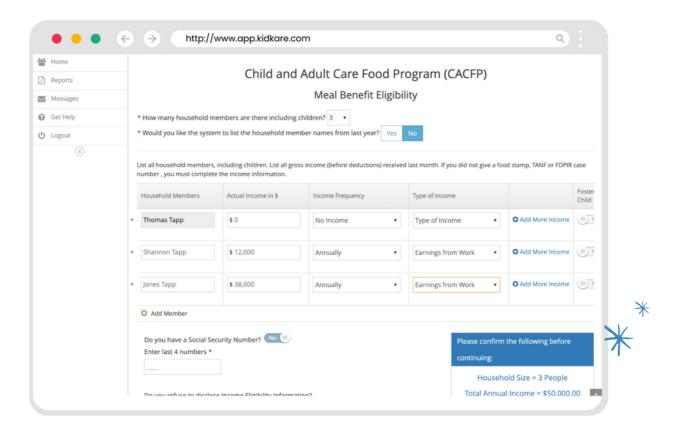
The center or provider enters minimal information about the child and parent or guardian and invites them to enroll and complete the Free and Reduced-Price application online.





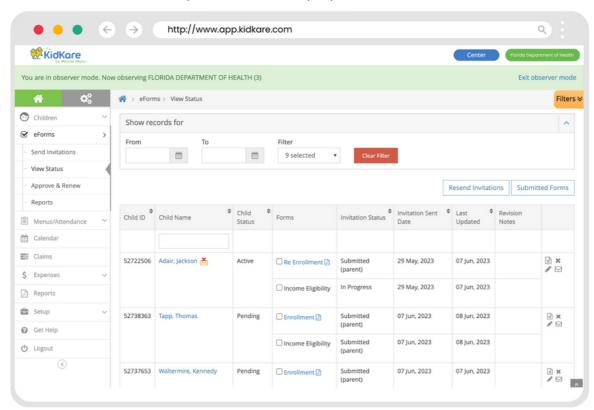
Parents are Invited to Complete Online Enrollment

A customizable email invitation using eForms is sent to the parent inviting them to complete the enrollment and IEF information online through KidKare.



3 View Status and Progress

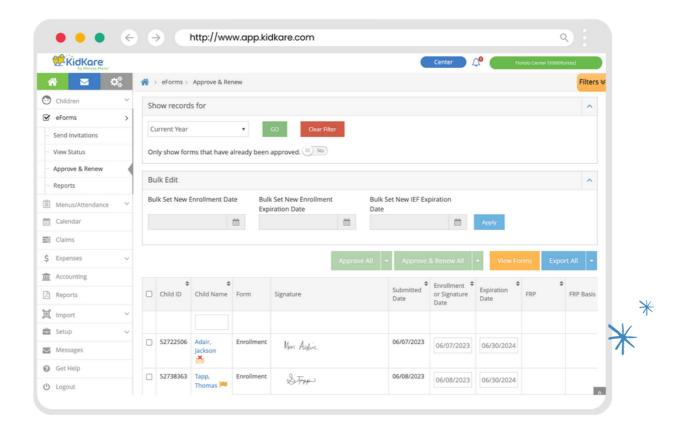
State Personnel and Sponsors are able to access the progress of all eForms by utilizing Observer Mode in order to help provide any technical assistance. Each activity related to the eForms is dated and time stamped for audit trail purposes.





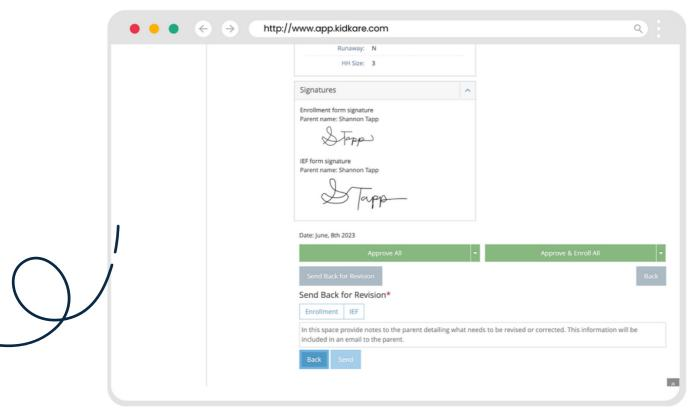
eForms are Submitted to the Center/Home

Once the eForms are complete, the parent receives a copy of their eForms via email and the Center/Home are able to access and review the forms on KidKare.



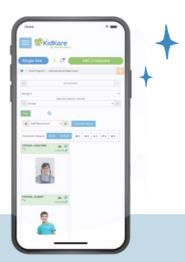
5 Approve or Send for Revisions

Centers and Homes can review the child enrollment or Free & Reduced-price forms and eForms then supplies options for when and how forms are approved and renewed. You can also send back to the parent for revision with a customized comment.



Meals & Attendance

Error-free attendance & meal counts with KidKare. We know that attendance and meal counts are the foundation of CACFP - our system is designed to make this seamless for both sites and reviewers.



Benefits:

- Home providers can be restricted to same day entry only.
- Centers can be restricted to recording meal counts by end of day, end of week, or only during meal service times.
- Home providers and centers can be required to record child attendance counts prior to recording any meal counts.
- Center staff can be required to certify by signature each recorded meal count.
- KidKare is designed to calculate only 2 meals & 1 snack or 2 snacks & 1 meal a day, limiting additional meals/snacks claimed.
- All users can upload their claim data into MIPS.





Features

Teachers can easily tap a child's name to mark them in for the day. With just a few clicks on any device, teachers can effortlessly mark a child's attendance for the day and conveniently return later to record their meal count. Say goodbye to paper-based systems and embrace a digital solution that ensures compliance with ease.



Users can't record meals outside of their designated entry times.

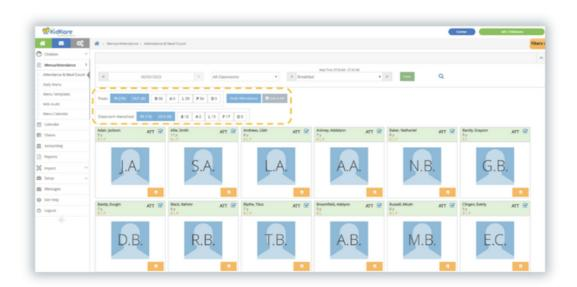






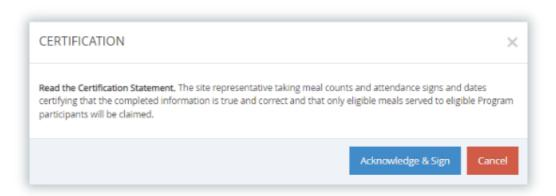
2 Use Select All to record meal counts.

Once the child is recorded as present in attendance, record meal counts for all children present at the meal service.



* 3 Certify by child attendance & meal counts.





Menu & Food List

Control the foods your participants can select when recording menus. Decide what foods can and cannot be served — and enforce it.





Managing your food list has never been easier.

- Standardized state-controlled food list built into KidKare.
- Centralized, reusable, and scheduled menus.
- Production records with estimated, actual and leftover quantity calculations.
- Individual Infant menus for the developmentally ready.
- Food frequency and combination food rules and reporting.
- Grain Ounce Equivalents Calculations.





01

- 1. A custom state-controlled food list based on the food buying guide foods.
- 2. State reviewers can be confident that all menu items are creditable.
- 3. Participants select foods from the food list to create menu templates, record daily menus or create re-usable or centralized menu plans.
- 4. Eliminates non-creditable food items from menus and reduces time reviewers spend verifying menus served.
- 5. Food list becomes a training tool for new participants.



03

Grain Ounce Equivalents

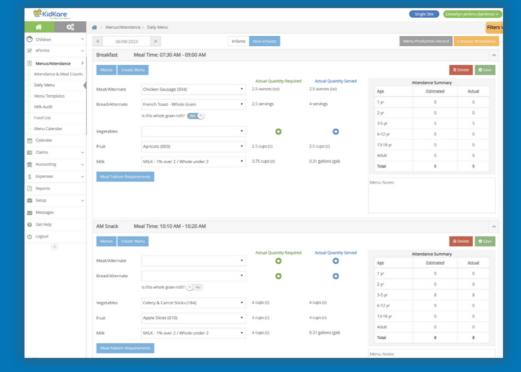
- 1. Once the state has approved the food list all of the grain items will include the correct ounce equivalents within the standardized list.
- 2. KidKare offers tools to help sponsors proactively navigate new USDA requirements prior to mandates.



Daily Menu

- Users can access this page from the
 Actual quantities require automatically once meal of
- 2. Participants select food items from the built in standard food list to fulfill the meal component requirements for a creditable menu.
- 3. Meal pattern requirements are accessible from this page as a quick reference guide to develop high quality meals.

- 4. Actual quantities required calculates automatically once meal counts are recorded.
- 5. Staff can estimate required food quantities by automatically applying previously recorded attendance trends to selected menus based on the USDA meal pattern.
- 6. Actual quantities Served can be entered by staff once meal is ready to be delivered to classrooms or the cafeteria.







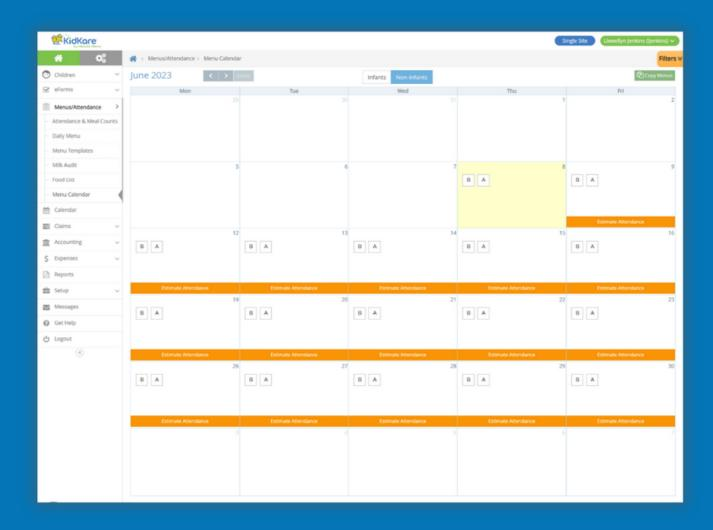
Menu Calendar

04

- 1. Provides a birds eye view of all of the meals planned for infants and non-infants.
- 2. From this page staff can easily create reusable or cycle menus by copy/pasting menus for a day, a week or a full month.

Customizable menu warnings:

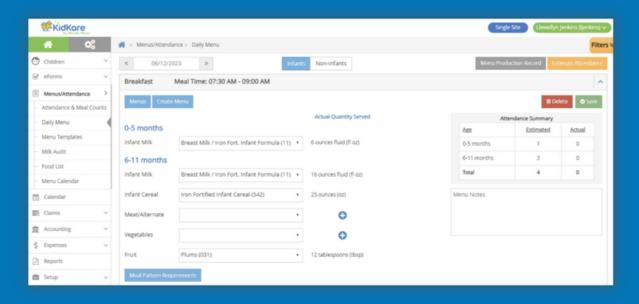
- View as warnings or icons Incomplete menus.
- Missing estimated attendance.
- Missing actual quantities served.







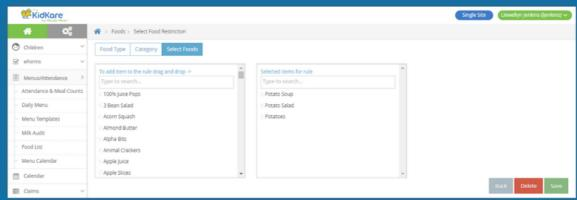
- 1. The first infant menu recorded for the day becomes the default menu.
- 2. Click the fork/knife icon to record an infant meal count, and the infant menu pop-up opens.
- 3. If the infant is fed outside of what is already recorded in the default menu, use the toggle to enable the food group and record the child's developmentally ready food items.
- 4. Record the quantities as needed.



Food Frequency & Combination

06

- 1. These operate similarly to the food frequency rules.
- 2. Select create new rule, and any 2 food items or all foods assigned to the rule. For example: French fries and mashed potatoes, or starch items: potato soup, potato salad, potato.
- 3. Actions can be set to Warn or Disallow and will display on the Office Error Report after the claim is calculated.





Observer Mode

At each level of the KidKare ecosystem, we have developed tools to provide your team with real-time visibility into participant data.



View participant accounts any time, anywhere.

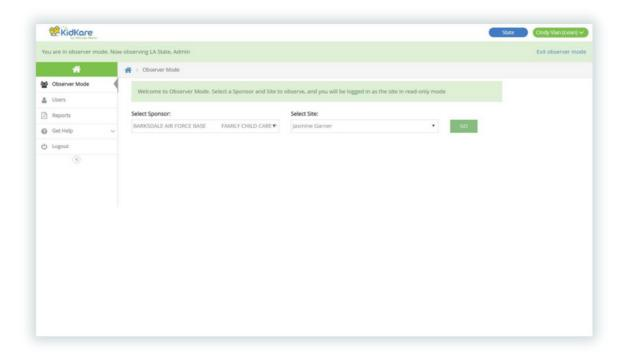
KidKare helps State Reviewers provide technical assistance & enables agencies to monitor activities & verify data accuracy before claim.

- Prepare for site reviews from the comfort of your office access child data, attendance and meal count data, menus, and reports before you go.
- Digitized reviews tailored to analyze meaningful metrics.
- State staff are provided with state level login access.



State Module

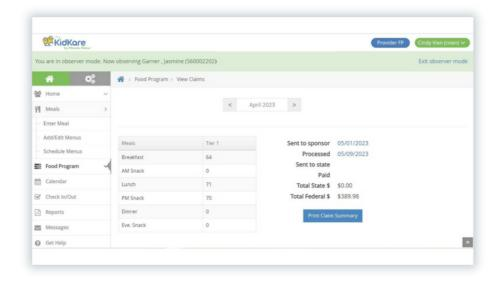
At any time, you can select a specific Sponsor and Site to observe and will gain access to their real-time data in a Read-Only Mode.



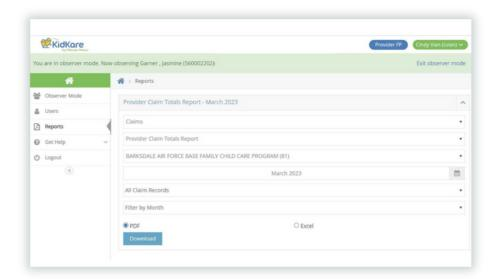


Once logged in, you can view when claims were sent to the Sponsor, claim totals and print claim summaries.

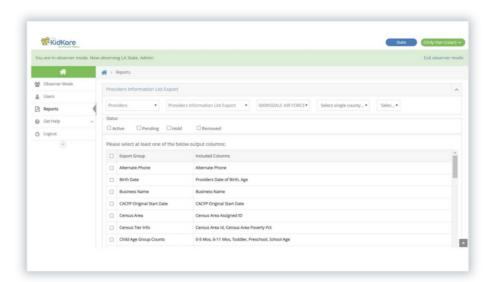




From anywhere in the state, you can view menus, run reports and generate provider claim totals.



Exports can be customized to ensure that the reports best serve standard operating procedures in Washington.





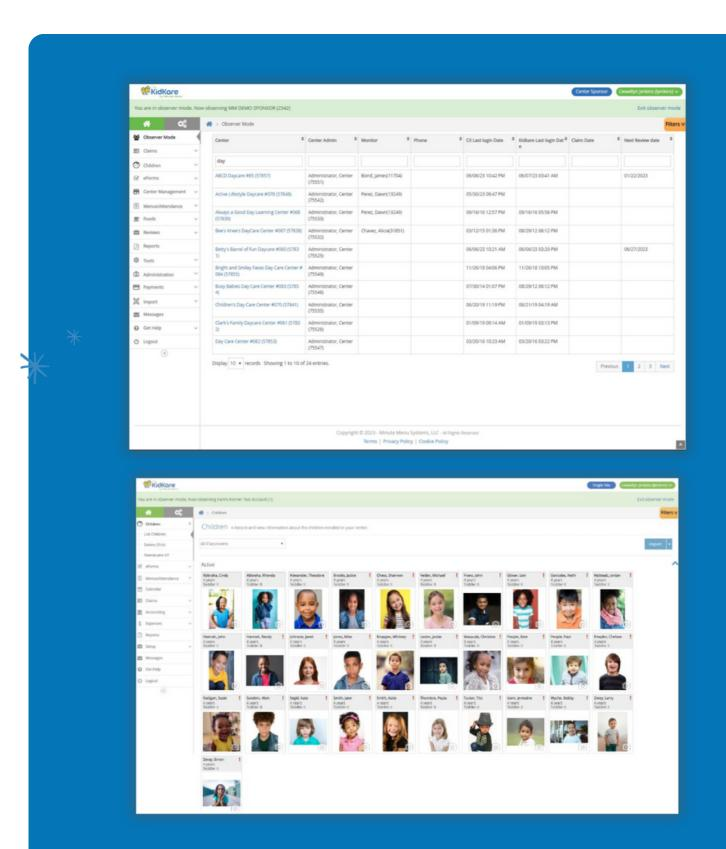






Sponsor and Site Views

Outside of the State Module, you will have access to log-in to the same views as a Sponsor or Site any time. This allows you to monitor program execution in real time, provide technical assistance where needed and garner an overall sense of how participants are conducting the program. Observer Mode will always be read-only, noted by the green banner in each view, to uphold program fidelity.



Receipts & Milk Audit

Receipts can be entered any time before the end of the claim month.

Benefits

Sponsors can verify all input receipts to confirm all sites entered expenses.

Specific reporting is tied to the receipts to ensure non-profit status (Non-Profit Status Report).

Ensure that CACFP funds are spent appropriately (allowable costs) -- food purchases, food-service supplies.





Milk calculator ties directly into the milk audit for accurate reporting of gallons purchased.



Receipt Entry

Centers, both affiliated and non-affiliated, can enter receipts for their sites in KidKare. The entry can be done in two different ways:

Quick Receipt Entry

1Enter purchases as broad categories, such as Food or Supplies.

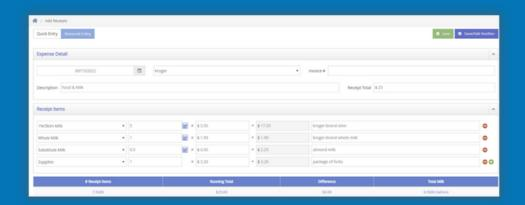






Itemized Receipt Entry

Record purchases to the last detail: item name, type, and line-item costs.





Receipts Support Milk Audits

After inputting receipts and POS meal data, participants can run internal milk audits to determine where additional staff training is needed, provide technical assistance to team members and proactively address concerns before submitting to your state team.

At any point, your state team can utilize the milk audit tool to take receipt entry a step further and ensure that every meal is compliant and quantities purchased and served are well documented.

Compare amount of milk purchased with the amount of milk needed.

Base milk audit comparison on attendance/meal counts, menus and itemized receipt entry.

Alerts participants of deficiency in realtime to provide opportunity to serve additional milk to meet program requirements. Account for milk allergies by recording and tracking substitute milk quantities to verify exactly which type of milk may result in a shortage.

Account for spilled or spoiled milk with write-offs.

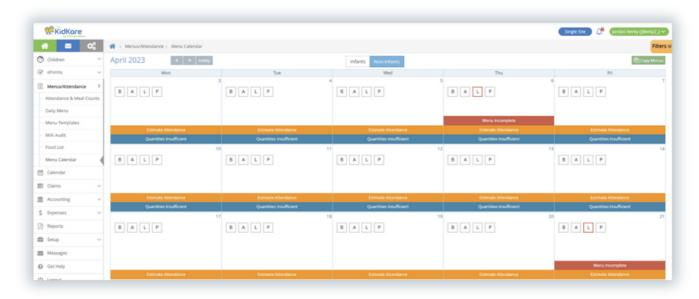
Flag potential shortages before they happen.





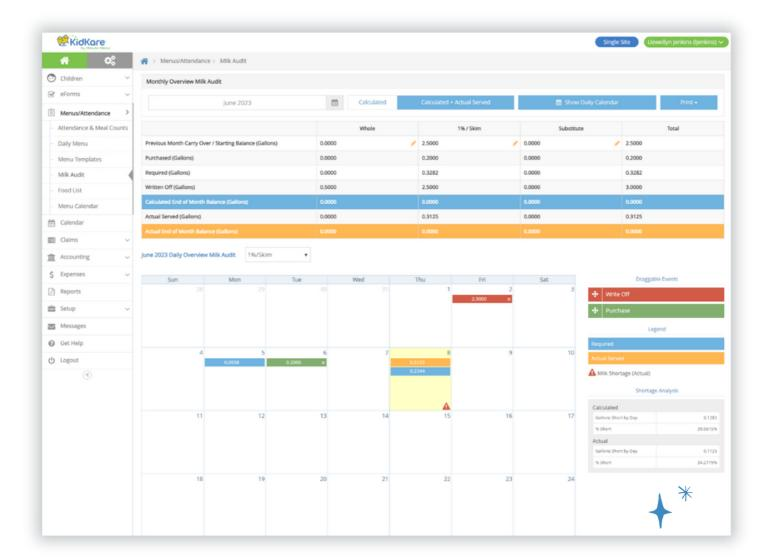


Alert Quantity Insufficient





Sample Milk Audit Screen





KidKare Reporting

KidKare simplifies record-keeping and reporting.



Common Review Findings We Solve



Missing or incomplete eligibility and enrollment applications, or missing child participation data.



Non-creditable menus or insufficient food quantities.



Mistakes on Personnel Activity Reports (PARS), costs that require prior written approval, or in Budget allocations.





Incorrectly consolidated or incomplete Attendance and Meal Counts.



Insufficient Sponsor oversight or monitoring.



Mandatory trainings not provided by Sponsor or not recorded sufficiently.







Report Examples +



* Verify Family FRP

MM DEMO SPONSOR

Verify Family FRP Report

			FRB
Child Name	DOB	Primary Parent Name	Category
gresham, Isabella	03/04/2019	Gresham Mari	Free*
Gresham, Mya	04/30/2022	Gresham Mari	Paid
Gainey, Kelsey	05/01/2022	Peeples Taylor	Free*
Gainey, Peyton Marie	03/16/2021	Peeples Taylor	Free*
Peeples, Caiden M	10/29/2017	Peeples Taylor	Reduced*
3)			
Johnson, James	07/19/2018	Armstrong Greg	Free
Lovegood, Luna	06/20/2019	Armstrong Greg	Free*
Armstrong, Carrie	04/02/2017	Brady Alice	Free
Brady, Marcia	03/21/2016	Brady Alice	Free*
Lestrange, BElla	05/15/2015	Dorn James	Free
Weasley, Ginny	04/01/2016	Dom James	Free*
Romero, Marco	10/21/2019	Pancho Delissa	Paid
Romero, Nehemiah	02/11/2017	Pancho Delissa	Free*
Romero, Ruben	01/23/2019	Pancho Delissa	Free*
Romero, Zacharias	04/08/2018	Pancho Delissa	Free*
Grijalva, Aria	08/25/2018	Teran Lourdes	Reduced*
Grijalva, Arizenah	01/09/2017	Teran Lourdes	Free*
Mandre, Leighlah	09/25/2015	Valencia Monica	Free*
Mandre, Lylette	05/23/2012	Valencia Monica	Free*
Valencia, Claudia	10/29/2012	Valencia Monica	Reduced*
Valencia, Yesenia	08/10/2016	Valencia Monica	Reduced*
Center (3333)			
Roberts, Landon	03/13/2021	Brooks Cherelle	Free
White, London	06/18/2021	Brooks Cherelle	Paid
	gresham, Isabella Gresham, Mya Gainey, Kelsey Gainey, Peyton Marie Peeples, Caiden M 3) Johnson, James Lovegood, Luna Armstrong, Carrie Brady, Marcia Lestrange, BElla Weasley, Ginny Romero, Marco Romero, Nehemiah Romero, Ruben Romero, Zacharias Grijalva, Aria Grijalva, Aria Grijalva, Arizenah Mandre, Leighlah Mandre, Lylette Valencia, Claudia Valencia, Yesenia Center (3333) Roberts, Landon	gresham, Isabella 03/04/2019 Gresham, Mya 04/30/2022 Gainey, Kelsey 05/01/2022 Gainey, Peyton Marie 03/16/2021 Peeples, Caiden M 10/29/2017 Johnson, James 07/19/2018 Lovegood, Luna 06/20/2019 Armstrong, Carrie 04/02/2017 Brady, Marcia 03/21/2016 Lestrange, BElla 05/15/2015 Weasley, Ginny 04/01/2016 Romero, Marco 10/21/2019 Romero, Nehemiah 02/11/2017 Romero, Ruben 01/23/2019 Romero, Zacharias 04/08/2018 Grijalva, Aria 08/25/2018 Grijalva, Aria 08/25/2018 Grijalva, Arizenah 01/09/2017 Mandre, Leighlah 09/25/2015 Mandre, Lylette 05/23/2012 Valencia, Claudia 10/29/2012 Valencia, Yesenia 08/10/2016 Center (3333) Roberts, Landon 03/13/2021	gresham, Isabella 03/04/2019 Gresham Mari Gresham, Mya 04/30/2022 Gresham Mari Gainey, Kelsey 05/01/2022 Peeples Taylor Gainey, Peyton Marie 03/16/2021 Peeples Taylor Peeples, Caiden M 10/29/2017 Peeples Taylor Peeples, Caiden M 10/29/2017 Peeples Taylor Peeples, Caiden M 10/29/2018 Armstrong Greg Lovegood, Luna 06/20/2019 Armstrong Greg Armstrong, Carrie 04/02/2017 Brady Alice Brady, Marcia 03/21/2016 Brady Alice Lestrange, BElla 05/15/2015 Dorn James Weasley, Ginny 04/01/2016 Dorn James Romero, Marco 10/21/2019 Pancho Delissa Romero, Nehemiah 02/11/2017 Pancho Delissa Romero, Ruben 01/23/2019 Pancho Delissa Grijalva, Aria 08/25/2018 Teran Lourdes Grijalva, Aria 08/25/2018 Teran Lourdes Grijalva, Aria 01/09/2017 Teran Lourdes Mandre, Leighlah 09/25/2015 Valencia Monica Mandre, Lylette 05/23/2012 Valencia Monica Valencia, Claudia 10/29/2012 Valencia Monica Valencia, Yesenia 08/10/2016 Brooks Cherelle

- Foster children ignored



Race - Ethnicity Report



Danielle's Demo Sponsored Center (3338) ace and Ethnicity Report for each Child in attendance

MM DEMO SPONSOR

Classroom: None Wednesday, May 10, 2023

				Hispanic			- 1	Meal	s		
Age	Nbr	Child Name	Race	OR Latino	В	Α	L	Р	D	Е	Att
5y 4m	10	Carter, Brooklynn	White		х	х	х			\Box	x
4y 4m	1	Cava, Brian	White		х	х	х			П	x
3y 9m	25	Dowell, Bryson	White		х	х	х			П	x
3y 5m	8	Harris, Daniel	White		х	х	х				x
3y 4m	16	Johnson, Johnny	Black or Afican American		х	х	х			П	x
4y 6m	9	Jones, Kaay	American Indian / Alaska Native		х	х	х			П	x
3y 8m	12	Larkin, Danielle	White	х	х	х	х			П	x
4y 5m	22	Pates, Nora	Black or Afican American		х	х	х				x
2y 1m	11	Roberts, Landon	Black or Afican American	х	х	х	х			\Box	x
5y 3m	4	Roberts, Makayla	White	х	х	х	х			П	х
5y 8m	20	Smith, Annie	White	х	х	х	х	Г		П	x
3y 9m	24	Smith, Ari	White		х	х	х			П	x
											Г
											Г
											Г
		Totals			12	12	12				1

^{**}If one or more participants self-reported as more than one race, the numbers in the chart may not match the total attended.

HISPANIC OR LATINO	NOT HISPANIC OR LATINO	BLACK OR AFRICAN AMERICAN	AMERICAN INDIAN ALASKAN NATIVE	ASIAN	WHITE	NATIVE HAWAIIN OR OTHER PACIFIC	UN-REPORTED OR UNKNOWN	TOTAL ATTENDED
4	8	3	1	0	8	0	0	12

6/8/2023 10:26:32PM Page 1 of 1



Attendance Meal Count



Danielle's Demo Sponsored Center (3333)

Daily Attendance & Meal Count Report

MM DEMO SPONSOR

3333)		Classroom: None		N	lon	day.	Ma	v 1.	202	3					
						Meal		,			Tir	me		al t	
Age	Nbr	Child Name	В	Α	L	Р	D	E	Att	In	Out	In	Out	Pare	Parent Signature
5y 3m	10	Carter, Brooklynn	х	х	х				х						
4y 4m	1	Cava, Brian	х	х	х				х						
3y 9m	25	Dowell, Bryson	х	х	х				х						
3y 5m	8	Harris, Daniel	х	х	х				х						
3y 4m	16	Johnson, Johnny													
4y 6m	9	Jones, Kaay	х	х	х				х						
3y 8m	12	Larkin, Danielle	х	х	х				х						
4y 5m	22	Pates, Nora							П						
2y 1m	11	Roberts, Landon							П						
5y 3m	4	Roberts, Makayla							П						
5y 7m	20	Smith, Annie	x	x	х				х						
3y 8m	24	Smith, Ari							П						
3y 8m	17	Tudor, Chad							П						
2y 8m	6	Walker, Aubrey P							Н						
1y 10m	13	White, London	х	х	х				х						
,															
					\vdash				Н						
			\vdash		\vdash				Н						
					\vdash				Н						
			\vdash						Н						
			\vdash		\vdash				Н						
			\vdash		\vdash				Н						
			\vdash		\vdash				Н						
			\vdash		\vdash				Н						
			\vdash		\vdash				Н						
			\vdash		\vdash				Н						
			H	\vdash	\vdash		\vdash		Н					Н	
									Н						
			H		\vdash				Н					Н	
			H		H				Н						
			H		-				Н					Н	
			L		-				Н					H	
					<u> </u>				Н						
			L	_	<u> </u>		_		Ш					Н	
					<u> </u>				Ш						
			L		<u> </u>		_		Ш						
					_				Ш					Ш	
					_				Ш						
			$oxed{}$		_				Щ					Ш	
									Щ						
									Щ					Ш	
									Ш						
									Ш						
		Totals	8	8	8				8						

I certify that the information on this form is true and correct to the best of my knowledge and that

I will claim reimbursment only for eligible meals served to eligible participants. I understand that misrepresentation may result in prosecution under applicable state or federal statutes.

Teacher:	Date:

11:34:39PM 6/8/2023 Page 1 of 2



Office Error Report



Office Error Report

										Claim	Month:	June 2023
(Center#	1		Licen	se: Center			Pho	ne: 972	25556789		
H	Kam's Korne	er Test A	ccount									
							Pa	yment Ty	pe: CH	ECK		
,	, TX							Capac	ity: 0			
Days			2			Par	ticipated		Check	ed By:		
Attendance		1	0		Free			3	Officer			
ADA			5		Reduce	d		3	Comm	ents: _		
ADA			<u> </u>	050/ 0-1	Paid	TH-V	v 000/	2				
				25% Calc:	F+R= .00%		X=.00%					
		Free	Reduce	d	Paid	Tota	al Dis	allowed				
Breakfast		0		0	0		0	7				
AM Snack		0		0	0		0	10				
Lunch		0		0	0		0	0				
PM Snack		0		0	0		0	6		Claim ha	e hoon	naid
Dinner		0		0	0		0	1	జ			
Evening Snack	(0		0	0		0	0		Claim su	ubmitted	to State
Participated		3		3	2		8	\$26.27 *				
•								*est				
Cash In Lieu Amoun	nt:	\$0.00	Reimbursem	ent Amount:		\$0.00	Admin F	Rate:	0.0000%	Admin Am	ount:	\$0.00

15 A menu was recorded, but no children were recorded in attendance.

NonInfant - 6/1:BA, 6/2:BA, 6/6:BA, 6/7:BA, 6/9:BA, 6/12:BA, 6/13:BA, 6/14:BA, 6/15:BA, 6/16:BA, 6/19:BA, 6/20:BA, 6/20:

No foods were served but child(ren) were in attendance for the given meal(s) for the listed age group

All Ages - 6/5:D, 6/8:P Disallowed P6 D1

52 Meal over capacity.

5 child(ren) - 6/8:B Disallowed B5

8 child(ren) - 6/8:A Disallowed A8

60 Quantity of food prepared was not recorded with the menu.

Brd/Alt NonInfant - 6/1:B, 6/2:B, 6/5:B, 6/6:B, 6/7:B, 6/9:B, 6/12:B, 6/13:B, 6/14:B, 6/15:B, 6/16:B, 6/19:B, 6/20:B, 6/21:B, 6/22:B, 6/23:B, 6/26:B, 6/27:B, 6/28:B, 6/29:B, 6/30:B Disallowed B2

Milk NonInfant - 6/1:BA, 6/2:BA, 6/5:BA, 6/6:BA, 6/7:BA, 6/9:BA, 6/12:BA, 6/13:BA, 6/14:BA, 6/15:BA, 6/16:BA, 6/19:BA, 6/20:BA, 6/21:BA, 6/22:BA, 6/23:BA, 6/26:BA, 6/27:BA, 6/28:BA, 6/29:BA, 6/30:BA Disallow

Veg/Frt/Juice NonInfant - 6/1:A, 6/2:A, 6/5:A, 6/6:A, 6/7:A, 6/9:A, 6/12:A, 6/13:A, 6/14:A, 6/15:A, 6/16:A, 6/19:A, 6/20:A, 6/21:A, 6/22:A, 6/23:A, 6/26:A, 6/27:A, 6/29:A, 6/29:A, 6/20:A, 6/

--- Milk Audit - 1% or Skim Milk: 0.13 gal short

All 2+ Year olds - 6/5:B, 6/8:B Allow/Warn

6/8/2023 6:58:04PM Page 1 of 1



Child Roster Report



Historic Child Roster: Danielle's Demo Sponsored Center (3333)

MM DEMO SPONSOR

LICENSE: Center

Claim Month May 2023		F:	11	R: 2	P:	1	N:	0		NP: 0	%(F+F	3): 92.86%
	From Roster:	F:	78.57%	R: 14.2	9% P:	7.14%		Ros	ter Co	unt: 14		
Name	Class	/#	Age	DOB	Enrolled	Expires	FRP	tXX	Basis	IEF Exp	Race	Withdrawn
Carter, Brooklynn	None	10	5y 3m	01/02/18	10/07/21	10/31/23	R	N	Inc	10/31/23	W	
2. Cava, Brian	None	1	4y 4m	12/13/18	10/14/21	10/31/23	F	N	Inc	10/31/23	W	
Dowell, Bryson	None	25	3y 9m	07/18/19	10/12/21	06/15/23	F	N		06/15/23	W	
4. Harris, Daniel	None	8	3y 5m	11/15/19	10/18/21	10/31/23	F	N	Inc	10/31/23	W	
5. Johnson, Johnny	None	16	3y 4m	12/27/19	10/14/21	10/31/23	F	N	Inc	10/31/23	В	
6. Larkin, Danielle	None	12	3y 8m	08/16/19	10/11/21	10/31/23	F	N	Inc	10/31/23	W	
7. Pates, Nora	None	22	4y 5m	11/25/18	06/28/22	07/31/23	F	N	Inc	07/31/23	В	
8. Roberts, Landon	None	11	2y 1m	03/13/21	10/14/21	07/01/23	F	N		07/01/23	В	
9. Roberts, Makayla	None	4	5y 3m	01/20/18	10/14/21	10/31/23	F	N	Inc	10/31/23	W	
10. Smith, Annie	None	20	5y 7m	09/04/17	03/01/22	03/31/24	F	N	Inc	03/31/24	W	
11. Smith, Ari	None	24	3y 8m	08/10/19	10/06/21	10/31/23	R	N	Inc	10/31/23	W	
12. Tudor, Chad	None	17	3y 8m	08/17/19	08/04/22	08/31/24	F	N	Inc	08/31/24	W	
13. Walker, Aubrey *P	None	6	2y 8m	08/13/20	10/11/21	10/31/23	F	N			W	
14. White, London	None	13	1y 10m	06/18/21	10/14/21	10/31/23	Р	N			В	



Menu Production NMP



variiene a Denio O	ponsored Center Site #: 3	555		NO		nday 0		on Record		CE ID	43589		141141	DEMO SPONS (972) 671-52
Breakfast		l 1 Yr	7 2	Yrs	3-5 Yrs	6-12		13-18 Yrs	Adults	Total	1		Total I	ncluding Infants
Dreakiasi	Estimated Attendance	_ · · · ·	1	1	1	0		0	0	3	Planned Par	ticipation	Total II	8
	Actual Attendance		1	0	7	0		0	0	8	Non-Progra	m Meals		8
			R	qd Servir	ng Size B	y Age		Qty Ne	eded Per	Qty Nee	ded Per	Lefto	over	
Component	Food Served/Planned	1	2	3-5	6-12	13-18	Adult	Est Att	endance	Actual A	ttendance	Q	ty	Special Notes
Brd/Alt	Oatmeal	1/4 c	1/4 c	1/4 c	1/2 c	1/2 c	1 c	3/4 c						
/eg														
Fruit	Apples	1/4 c	1/4 c	1/2 c	1/2 c	1/2 c	1/2 c	1 c						
Meat/Alt			1											
Milk	Whole Milk	1/2 c						1/2 c		1/2				
Milk	1%/Skim Milk		1/2 c	3/4 c	1 c	1 c	1 c	1 1/4 c		5 1/4				
Milk	Milk Substitute	1/2 c	1/2 c	3/4 c		1 c	1 c							
	Odbolidio			-				_	I I		_			
A.M. Snack		1 Yr		Yrs	3-5 Yrs	6-12	Yrs	13-18 Yrs	Adults	Total			Total I	ncluding Infant
	Estimated Attendance		2	1	7	0	\rightarrow	0	0	<u>4</u> 8	Planned Par			10 8
	Actual Attendance		1	0	ng Size B	<u> </u>			0 eded Per		Non-Progra	m Meals Lefto		0
Component	Food Served/Planned	1	2 K	qa Servir 3-5	6-12		Adult		endance		ttendance	Q		Special Note
Brd/Alt									011001100	1			,	
Veg		1					1							
Fruit	Apples	1/2 c	1/2 c	1/2 c	3/4 c	3/4 c	1/2 c	2 c						
Meat/Alt	прріоз	172 0		2 0	5/40	0/4 0	1"20							
	MA/In a la MAIII.	1/2 c						1.0		1/2				
Milk	Whole Milk	1/2 6	4/0 -	4/0 -				1 c						
Milk	1%/Skim Milk		1/2 c	1/2 c	1 c	1 c	1 c	1 c		3 1/2				
(Choose 2 of 5)														
Milk	Milk Substitute	1/2 c	1/2 c	1/2 c	1 c	1 c	1 c							
Lunch		1 Yr	2	Yrs	3-5 Yrs	6-12	Yrs	13-18 Yrs	Adults	Total			Total I	ncluding Infant
Lanon	Estimated Attendance		2	1	1	0		0	0	4	Planned Par	ticipation		10
	Actual Attendance		1	0	7	0		0	0	8	Non-Progra	m Meals		8
Component	Food Served/Planned	1	2 2	qd Servir 3-5	ng Size By 6-12		Adult		eded Per endance		eded Per ttendance	Lefto Qt		Special Note
Brd/Alt	Tortilla	1/2 serv	1/2 serv	1/2 serv	1 serv	1 serv	2 serv	2 serv						
Veg	Beans	1/8 c	1/8 c	1/4 c	1/2 c	1/2 c	1/2 c	5/8 c						
	Peas and Carrots	1/8 c	1/8 c	1/4 c	1/4 c	1/4 c	1/2 c	5/8 c						
-ruit										1				I
Fruit Meat/Alt	Beef Ground	1 oz	1 oz	1 1/2 oz	2 oz	2 oz	2 oz	4 1/2 oz						

06/08/2023 11:11 pm CST All CACFP forms and documents must be kept for three (3) years after the end of the program year.

Alternate Form No. 1530

Page 1 of 4



Monthly Claimed Meal Counts by Age Group

Monthly Claimed Meal Counts by Age Group

MM DEMO SPONSOR

Danielle's Demo Sponsored Center (3333)

Claim Month: May 2023

Damene's Demo 3					В	reakfa	st							A.N	/I. Sna	ack								Lunch	,			
Date	ATTENDANCE	0-5 MONTHS	6-11 MONTHS	1 YEAR	2 YEARS	3-5 YEARS	6-12 YEARS	13-18 YEARS	ADULT	TOTAL	0-5 MONTHS	6-11 MONTHS	1 YEAR	2 YEARS	3-5 YEARS	6-12 YEARS	13-18 YEARS	ADULT	TOTAL	0-5 MONTHS	6-11 MONTHS	1 YEAR	2 YEARS	3-5 YEARS	6-12 YEARS	13-18 YEARS	ADULT	TOTAL
05/01/2023	8			1		7				8			1		7				8			1		7				8
05/02/2023	14			1	1	12				14			1	1	12				14			1	1	12				14
05/03/2023	11					11				11					11				11					11				11
05/04/2023	3					3				3					3				3					3				3
05/05/2023	9				1	8				9				1	8				9				1	8				9
05/08/2023	5																											
05/09/2023	11			1		10				11			1		10				11			1		10				11
05/10/2023	12				1	11				12				1	11				12				1	11				12
05/11/2023	9				1	8				9		· .		1	8				9				1	8				9
05/12/2023	7					7				7					7				7					7				7
05/15/2023	9					9				9		· .			9				9					9				9
05/16/2023	11			1	1	9				11			1	1	9				11			1	1	9				11
05/17/2023	10			1		9				10		· .	1		9				10			1		9				10
05/18/2023	12			1		11				12			1		11				12			1		11				12
05/19/2023	12			1	1	10				12			1	1	10				12			1	1	10				12
05/22/2023	13			1	1	11				13			1	1	11				13			1	1	11				13
05/23/2023	12			1		11				12			1		11				12			1		11				12
05/24/2023	6				1	5				6		· .		1	5				6				1	5				6
05/25/2023	14			1	1	12				14			1	1	12				14			1	1	12				14
05/26/2023	9				1	8				9				1	8				9				1	8				9
05/29/2023	9			1	1	7				9			1	1	7				9			1	1	7				9
05/30/2023	8					8				8					8				8					8				8
05/31/2023	9				1	8				9				1	8				9				1	8				9
Totals	223	0	0	11	12	195	0	0	0	218	0	0	11	12	195	0	0	0	218	0	0	11	12	195	0	0	0	218

Totals include all meal counts recorded. Final reimbursement may be different, though, if any meal counts must be disallowed.

6/8/2023 11:21:23PM Page 1 of 1



Child Enrollment



CHILD CARE FOOD PROGRAM FREE AND REDUCED-PRICE MEAL APPLICATION

Child's Name: Annie Smith	Center Na	me & Address: Danie	elle's Demo S	Sponsored Center FL		
Please read the instructions and accompanying	Parent Letter before	completing this form.	If you need	assistance completing th	is form, call:	
STEP 1: Complete the following table for all INFAN	TS and CHILDREN throu	igh age 18 that reside	in the house	hold, even if not related. (in	clude child listed at to	op of form)
Child's Name (Last Name, First Name)	Date of Birth	Attends this center	? (circle)	Foster Child? (circle)	Migrant? (circle)	Homeless/Runaway? (circle)
Smith , Annie	09/04/2017	Yes No		Yes No	Yes No	Yes No
		Yes No		Yes No	Yes No	Yes No
		Yes No		Yes No	Yes No	Yes No
STEP 2: Do any household members (children or a	adults) receive Food Ass	istance Program (FAP	(SNAP) or Te	imporary Assistance for Ne	edy Families (TANF)	benefits?
TAT/ONAT Case Number.	<u>ٽالالالا</u> ٽ	or TANF Case Num				
STEP 3: Children's Income Information (see revers						
Children's Income - sometimes children earn or rec	eive income. Enter the to	tal income received by	all children li			s is received.
Children's income - Total: \$		d? (check only one):		D. 11001117 111101	a Month	,
STEP 4: Household income and adult household n	nember information (see	reverse side for what	types of inc	ome to report) (skip this step	o if you listed a case #	# in STEP 2)
Adult Household Members and Income - list all & deductions) from each source in whole do does not receive income from any source, write "non-	ollars only (no cents)	and how often it is	received (i.	e., weekly, bi-weekly, twic	e a month, monthly	y, or annually). For an adult that
Adult Household Member's Name (Last Name, First Name)	Earnings fr (\$ Amount / H			ssistance/Child Support/Ali (\$ Amount / How often?)	mony Pensions	/Retirement/All Other Income (\$ Amount / How often?)
Moore, Jayda	S / W	eekly Biweekly Monthly Twice a Month Annualy	S	/ Weekly Biweekly I	Monthly S	/ Weekly Biweekly Monthly Twice a Month Annualy
	\$ / W	eekly Biweekly Monthly	s		Monthly S	/ Weekly Biweekly Monthly
	s / w	Twice a Month Annualy eekly Biweekly Monthly	6		Monthly S	Twice a Month Annualy / Weekly Biweekly Monthly
	3 / "	Twice a Month Annualy	3	,	nualy	Twice a Month Annualy
Total Household Members (Add STEP 1 & 4):	La:	st four digits of Social	Security Nu	mber (SSN) of adult househ	nold member:	If no SSN, write "none."
STEP 5: Contact information and adult signature						
By signing below, I am certifying (promising) that all of federal funds and that institution officials may verify (che						
Home address (if available):400 W. 9th Street	•	Cincinnati	T		Daytime phone #	
	Street A	ddress, City, State, Zip Co				
Signature of adult household member:				Jayda, Moore		Date signed:
OPTIONAL: Child's ethnic and racial identities Responding to this section is optional and does not affect your				This information is important and he city (check one):	elps make sure that we are Hispanic or Latino	fully serving the community. Not Hispanic or Latino
Race (check one or more): American Indian o			k or African Am	·	ian or Other Pacific	X White
					an or other radiio	···········
FOR CONTRACTOR USE ONLY: Categorical Eligibility: FAP/SNAP or TANF Housel	hold Foster Child	Total Household	Size:	Total Household Income	o: S	
Eligibility Determination:	e Non-needy	How Often Income is Re	eceived (Freq	uency):	Biweekly Twice	a Month Monthly Annually
NOTE: If different income frequencies are listed,	convert all income to an ann	ual amount. Annual Income	e Conversion:V	Veekly x 52, Biweekly x 26, Twice	a Month x 24, Monthly x	12
Reason for Non-needy Status Income too High	Incomplete Application	Other Reason:				
Determining Official's Signature:		Date:	\$	Second Party Check Signature.		Date:

Revised 6/2019 Page 1 of 3 I-009-13



Center Receipts Journal



Form H4502

Center: Danielle's Demo Sponsored Center Page 2/04-2007

											ge 2/04-2007
	Check		Administrati	ve Costs			Prog	ram Operation	n Costs		
Name of Payee	Number or Cash	Labor and Fringe	Travel	Other	Total Administrative	Labor and Fringe	Food Purchases	Non-Food Purchases	Other	Total Program Operational	Total Credits
Healthy Grocers / Snack									\$7.58	\$7.58	
Aguilar's Meat Market / Food & Labor						\$10.00	\$66.23			\$76.23	
Oak Farms Dairy / Food & Supplies						\$100.00	\$279.17	\$100.00		\$479.17	
Aguilar's Meat Market / Food & Labor						\$25.00	\$90.84			\$115.84	
Franco Shops / Custom Supplies									\$500.00	\$500.00	
Walmart / Cleaning Supplies								\$249.00		\$249.00	
Sams Club / Assorted Food & Cleaning Su						\$90.00	\$1,002.89	\$241.23		\$1,334.12	
Sams Club / Additional Food & Supplies						\$100.00	\$361.50		\$89.00	\$550.50	
	Totals				Total					Total	
	Healthy Grocers / Snack Aguilar's Meat Market / Food & Labor Oak Farms Dairy / Food & Supplies Aguilar's Meat Market / Food & Labor Franco Shops / Custom Supplies Walmart / Cleaning Supplies Sams Club / Assorted Food & Cleaning Su	Name of Payee Number or Cash Healthy Grocers / Snack Aguilar's Meat Market / Food & Labor Oak Farms Dairy / Food & Supplies Aguilar's Meat Market / Food & Labor Franco Shops / Custom Supplies Walmart / Cleaning Supplies Sams Club / Assorted Food & Cleaning Su Sams Club / Additional Food & Supplies	Name of Payee Number or Cash Labor and Fringe Healthy Grocers / Snack Aguilar's Meat Market / Food & Labor Oak Farms Dairy / Food & Supplies Aguilar's Meat Market / Food & Labor Franco Shops / Custom Supplies Walmart / Cleaning Supplies Sams Club / Assorted Food & Cleaning Su Sams Club / Additional Food & Supplies	Name of Payee Number or Cash Labor and Fringe Travel Healthy Grocers / Snack Aguilar's Meat Market / Food & Labor Oak Farms Dairy / Food & Supplies Aguilar's Meat Market / Food & Labor Franco Shops / Custom Supplies Walmart / Cleaning Supplies Sams Club / Assorted Food & Cleaning Su Sams Club / Additional Food & Supplies Sams Club / Additional Food & Supplies	Name of Payee	Name of Payee	Number of Payee Number of Cash Travel Other Administrative Labor and Fringe Fringe Travel Other Administrative Labor and Fringe Fringe Travel Other Administrative Cash Administrative Fringe Cash Cash	Name of Payee Number or Cash Eabor and Fringe Travel Other Total Administrative Labor and Frod Purchases Food	Name of Payee Number or Cash Labor and Fringe Travel Other Total Administrative Labor and Fringe Prood Purchases Non-Food Purchases Healthy Grocers / Snack Image: Cash of Sack Aguilar's Meat Market / Food & Labor Image: Cash of Sack Aguilar's Meat Market / Food & Supplies Image: Cash of Sack Aguilar's Meat Market / Food & Labor Image: Cash of Sack Aguilar's Meat Market / Food & Labor Image: Cash of Sack Aguilar's Meat Market / Food & Labor Image: Cash of Sack Aguilar's Meat Market / Food & Labor Image: Cash of Sack Aguilar's Meat Market / Food & Labor Image: Cash of Sack Aguilar's Meat Market / Food & Labor Image: Cash of Sack Aguilar's Meat Market / Food & Labor Image: Cash of Sack Aguilar's Meat Market / Food & Labor Image: Cash of Sack Aguilar's Meat Market / Food & Labor Image: Cash of Sack Aguilar's Meat Market / Food & Labor Image: Cash of Sack Aguilar's Meat Market / Food & Labor Image: Cash of Sack Aguilar's Meat Market / Food & Labor Image: Cash of Sack Aguilar's Meat Market / Food & Labor Image: Cash of Sack Aguilar's Meat Market / Food & Labor Image: Cash of Sack Aguilar's Meat Market / Food & Labor Image: Cash of Sack Aguilar's Meat Market / Food & Labor Image: Cash of Sack Aguilar's Meat Market / Food & Labor Image: Cash of Sack Aguilar's Meat Market / Food & Labor Image: Cash of Sack Aguilar's Meat Market / Food & Labor Image: Cash of Sack Aguilar's Meat Market / Food & Sack Aguilar's Meat Market / Food & Sack Aguilar's Meat Market / Food	Name of Payee Number or Cash Travel Other Travel Other Total Labor and Fringe Pool Purchases Other Other Pool Purchases Other Othe	Name of Payee Labor and Fringe Labor and Fringe Total Administrative Labor and Fringe Prod Purchases Non-Food Purchases Other Operational Operational Operational Purchases Healthy Grocers / Snack 1 1 1 1 1 1 1 510.00 \$68.23 1 575.28 \$75.28 Aguilar's Meat Market / Food & Supplies 1 1 1 1 1 1 100.00 \$279.17 \$100.00 \$479.17 Aguilar's Meat Market / Food & Labor 1 1 1 1 1 1 1 1 1 510.00 \$279.00 \$479.17

